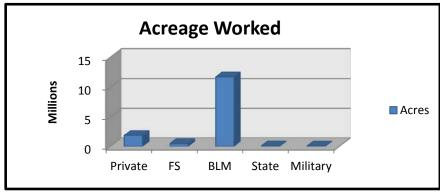
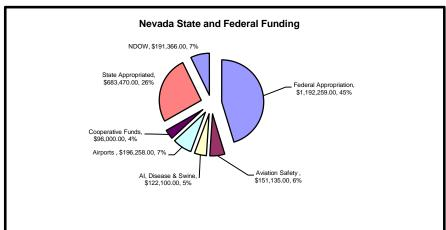
Acreage Worked

Private	1,831,278
FS	445,234
BLM	11,667,686
State	68,830
Military	49,500
Total	14.062.528



\$1,192,259.00
\$151,135.00
\$122,100.00
\$196,258.00
\$96,000.00
\$683,470.00
\$191,366.00
\$2,632,588.00

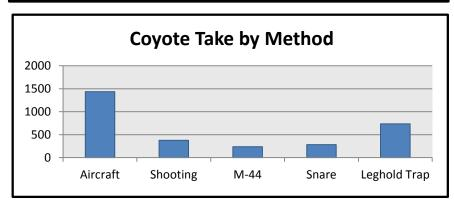


Coyote Take by Method

Aircraft	1435
Shooting	376
M-44	239
Snare	281
Leghold Trap	736
Total	3067

Other Take

Mountain Lion	21
Feral Pigs	16
Black Bear	0



Aerial Hours Worked

978 hours from October 1, 2014 thru September 30, 2015

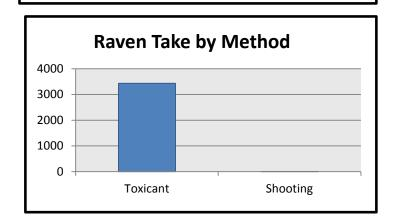
Damage by Resource	Verified by WS	Reported
Landscaping, Turf	\$50,000	\$58,750
Livestock	\$166,660	\$105,270
Other Agriculture	\$105,937	\$0
Other Property	\$0	\$50,000
Field Crops	\$64,640	\$0
Structures	\$318,000	\$10,700
Pets	\$1,850	\$37,402
Total	\$707,087	\$262,122

effective wildlife damage management program

\$\$\$ damage would be much higher without an Raven Take

Toxicant	3433
Shooting	4
Total	3437

Disease Sampling	576 samples taken	
Technical Assistance		
Provided	7 408 people	

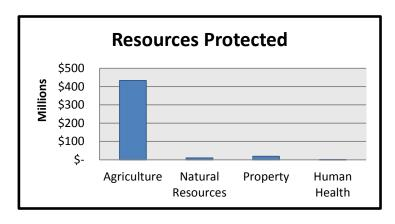


Damage by Resource

■Reported ■Verified

Thousands

Resources Protected \$433,389,175.00 Agriculture Natural Resources \$10,506,106.00 Property \$18,607,912.00 Human Health \$625.00 \$462,503,818.00 Total



The Nevada Wildlife Services Program helped Nevada's ranchers, farmers, wildlife managers, and the general public protect over \$462 million in resources in FY 2015

Federal 2016 Federal Budget- continuing resolution